

world leaders in the art of linear measurement

GEMCO Series Displacement Transducer

Datasheet 502787 Issue 2 EDCR18327



S953

- 25.4 mm to 7620 mm measuring range
- <0.01% linearity</p>
- Vibration resistant to 30G
- Shock resistant to 1000G
- Tricolor diagnostic LED
- All standard current and voltage analogue outputs
- RS, VP, CP, TP Digital outputs
- IP 68
- Protective housings for harsh environments

The S953 VMAX Linear Displacement Transducer is the ideal solution for automation solutions requiring accurate feedback of continuous position. It is especially recommended in environments where vibrations, extreme temperature and contaminants are present. The S953 is an ideal solution when velocity and position need to be incorporated into the automation control system process.

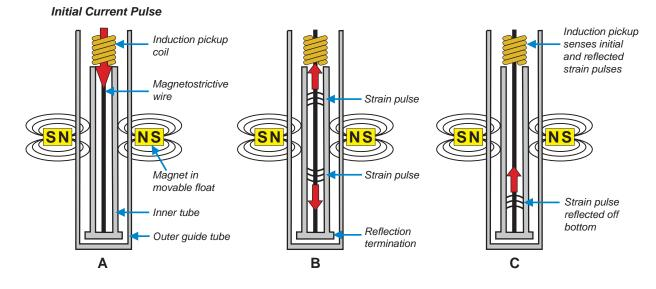
S955

- 100 mm to 4572 mm measuring range
- <0.05% linearity</p>
- Non contact applications
- Analogue voltage and current outputs
- Analogue zero and span adjustable
- Digital RS, VP, CP outputs
- Quadrature outputs
- Tricolor diagnostic LED
- ▶ IP67 (Optional IP68)



The S955 Brik linear displacement transducer is an economical solution for monitoring continuous position. It is designed for OEM users wishing to opt for a cost effective alternative to limit switches, proximity sensors or linear potentiometers. The streamlined anodized aluminium extrusion houses the sensing element and the electronics. The position is determined by the magnet which is linearly guided over the sensing element.

Magnetostrictive Technology Made Easy



In a Gemco Series position sensor, a current pulse is sent down a magnetostrictive wire in a specially designed waveguide (Figure A). The interaction of this current pulse with the magnetic field created by the movable magnet assembly produces a torsional strain pulse on the wire, which travels at sonic speed along the wire (Figure B). The strain pulse traveling up the wire is sensed by a small induction pickup coil in the head assembly of the LDT. The position of the movable magnet is determined with high precision by measuring the time between the launching of the current pulse and the arrival of the torsional strain pulse. The result is highly accurate non-contact position sensing with absolutely no wear on the sensing element.

Hysteresis

The difference in indicated position when the same point is reached from two different directions.

Repeatability

The deviation in indicated position when a point along a stroke length is approached repeatedly from the same direction.

Magnetostriction

A magnetic field produces a small change in the physical dimensions of ferromagnetic materials on the order of several parts per million in carbon steel and, conversely, a physical deformation or strain (or stress which causes strain) produces a change of magnetization in the material.

Linearity

The degree that the indicated position of the magnet at points along the stroke varies from the actual physical position. Linearity of an LDT is expressed in absolute error or as a percentage of the active stroke length.

Resolution

Resolution is the smallest incremental change in position along the stroke length of the sensor that can be detected and indicated in an output. When using LDTs with analog output (i.e., voltage or current outputs), resolution is limited by the amount of power supply-induced output ripple and the sensitivity and/or design capabilities of the receiver electronics. Digital system resolution is defined by a specific value.

Recirculation

A method used to improve the resolution of a system using digital LDTs. The on time of the pulse width output is multiplied by a specific factor. This multiplication provides more counting time for the counter in the customer's electronics, thus improving the resolution.

Applications

Printing/Bindery



The industrial contruction of the GEMCO Series products means that these devices are perfectly suited to applications such as assembly automation, material handling, and robotics.

Automotive



Material Handling



Pulp/Paper



GEMCO Series products can be found in areas such as lumber mills, steel mills, stamping plants, etc.,

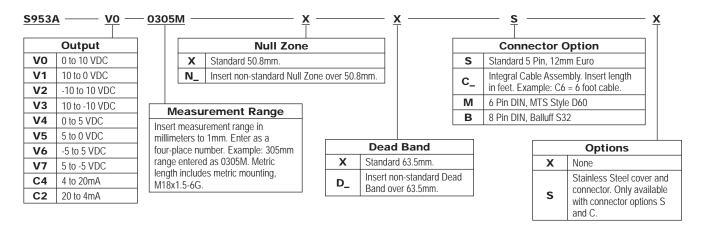
Food/Beverage



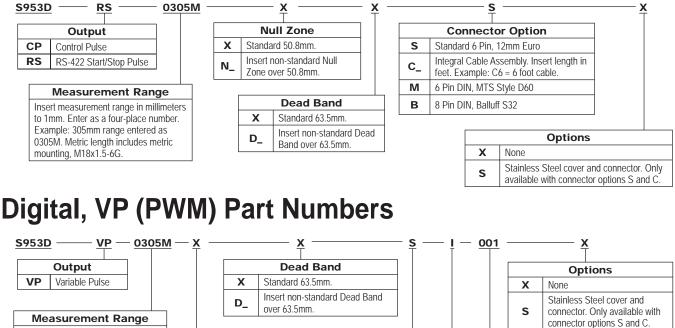
Forestry/Lumber

S953 Drawings and Part Numbers

Analogue Part Numbers



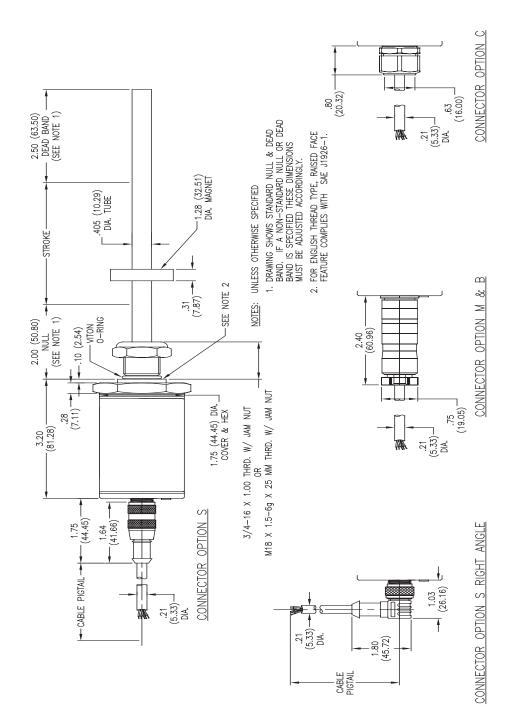
Digital, CP and RS Part Numbers





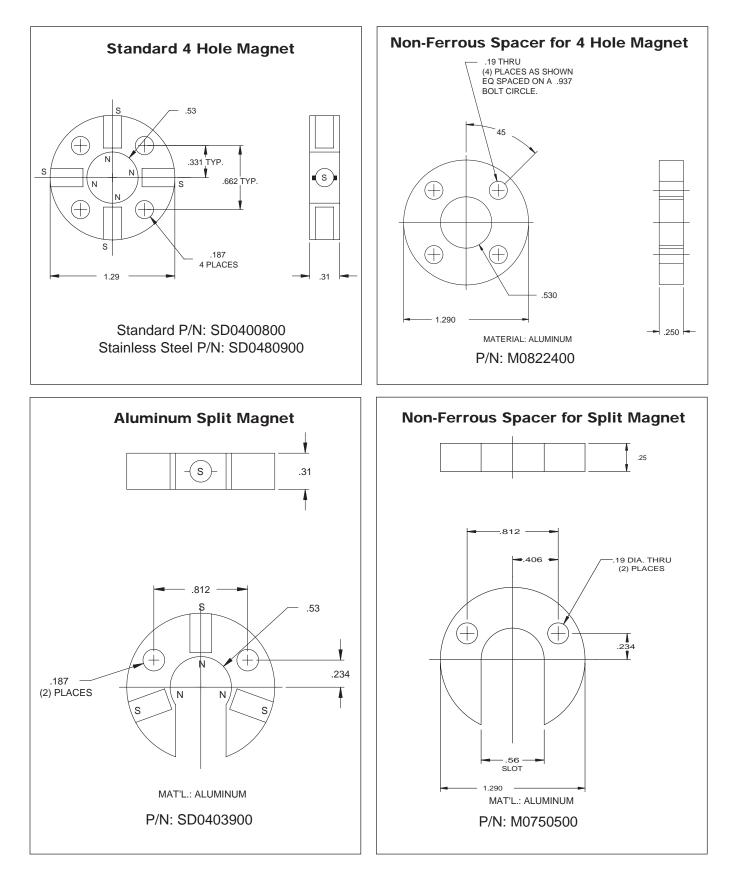
NOTE: Metric LDTs cannot be used with standard 950MD housings. Consult factory.

Dimensions

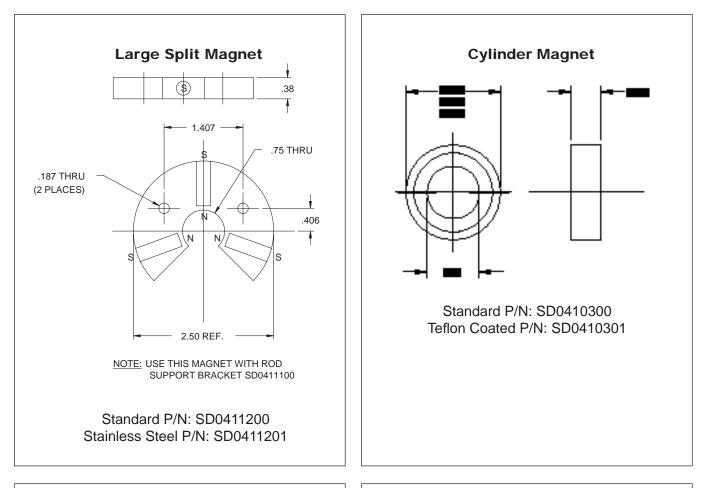


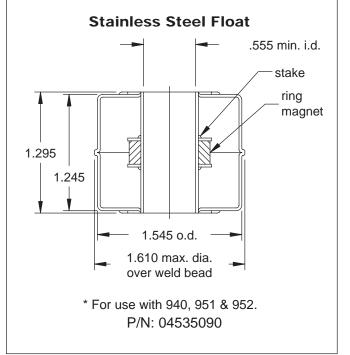
S953A Accessories		
Part Number	Description	Use With Connector
949011L6	2m (6 Foot), 5 Pin, Straight, 12mm Euro Cable	S
949011L12	4m (12 Foot), 5 Pin, Straight, 12mm Euro Cable S	
949012L6	2m (6 Foot), 5 Pin, Right Angle, 12mm Euro Cable	S
949012L12	4m (12 Foot), 5 Pin, Right Angle, 12mm Euro Cable	S
SD0553200LXX	6 Pin DIN Cable	М
SD0553300LXX	8 Pin DIN Voltage Cable	В
SD0553400LXX	8 Pin DIN Current Cable	В
SD0400800	Standard 4 Hole Magnet	All
Consult factory for complete accessory offerings. XX = Length in Feet.		

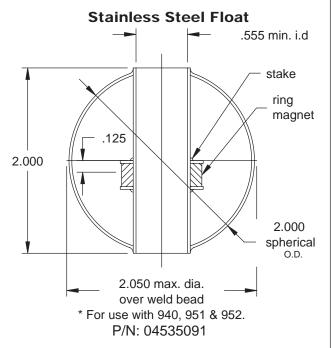
S953D Accessories			
Part Number	Description	Use With Connector	
949029L6	2m (6 Foot) 6 Pin, Straight, 12mm Euro Cable	S	
949029L12	4m (12 Foot), 6 Pin, Straight, 12mm Euro Cable S		
949030L6	2m (6 Foot), 6 Pin, Right Angle, 12mm Euro Cable	S	
949030L12	4m (12 Foot), 6 Pin, Right Angle, 12mm Euro Cable	S	
SD0554500LXX	6 Pin DIN Cable	М	
SD0554600LXX	8 Pin DIN Cable	В	
SD0400800	Standard 4 Hole Magnet	All	
Con	Consult factory for complete accessory offerings. XX = Length in Feet.		



Rod Magnets





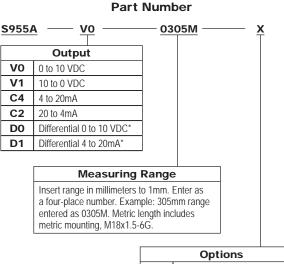


Rod Magnets

S955 Drawings and Part Numbers

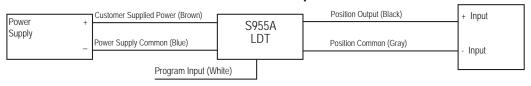
S955A

Accessories		
Item	Part Number	
Slide Magnet	SD0521800	
Float Magnet	SD0522100	
Mounting Foot	SD0522000	
2m (6 Ft.) Cable	949019L6	
4m (12 Ft.) Cable	949019L12	
2m (6 Ft.) Cable; Right Angle Connector	949020L6	
4m (12 Ft.) Cable; Right Angle Connector	949020L12	



X No options. E Wet environment, electronics sealed to IP68 rating

Differential Input



Single Ended Input

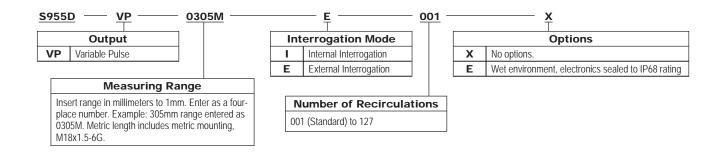
Danna		Customer Suppl	ied Power (Brown)		Position Output (Black)	+ Input
Power Supply	+			S955A		
Cappij	_	Power Suppl	y Common	LDT		
			Prograi (Wh	m Input hite)]	
					(Blue)	Common

Note: S955A-C is current sourcing, which allows the current to flow from the LDT into the user's equipment.

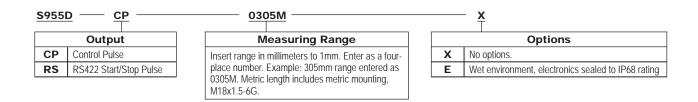
S955D

Accessories		
Item	Part Number	
Slide Magnet	SD0521800	
Float Magnet	SD0522100	
Mounting Foot	SD0522000	
2m (6 Ft.) Cable (6 Pin, Straight Micro Connector, Option E)	949021L6	
3m (12 Ft.) Cable (6 Pin, Straight Micro Connector, Option E)	949021L12	
2m (6 Ft.) Cable (6 Pin, Right Angle Micro Connector, Option E)	949022L6	
3m (12 Ft.) Cable (6 Pin, Right Angle Straight Micro Connector, Option E)	949022L12	

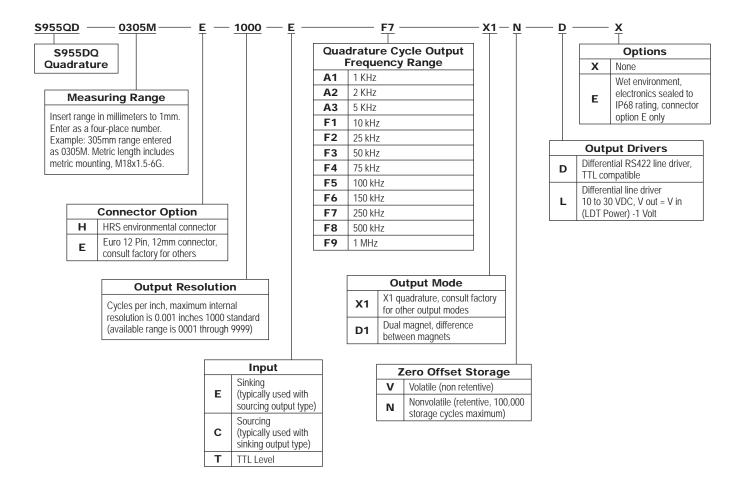
Variable Pulse



Control Pulse or Stop/Start Pulse



S955DQ



Accessories		
Item	Part Number	
Slide Magnet	SD0521800	
Float Magnet	SD0522100	
Mounting Foot	SD0522000	
2m (6 Ft.) Cable (Option H)	SD0527700L6	
3m (12 Ft.) Cable (Option H)	SD0527700L12	
7m (25 Ft.) Cable (Option H)	SD0527700L25	
2m (6 Ft.) 12 Pin (Option E Connector)	949023L6	
3m (12 Ft.) 12 Pin (Option E Connector)	949023L12	
Control Arm	955ARMXX (X = Inches)	

S955S

- <u>vo</u> <u>\$9555</u> — Output VO 0 to 10 VDC V1 10 to 0 VDC V2 -10 to 10 VDC V3 10 to -10 VDC V4 0 to 5 VDC V5 5 to 0 VDC V6 -5 to 5 VDC V7 5 to -5 VDC C4 4 to 20mA C2 20 to 4mA

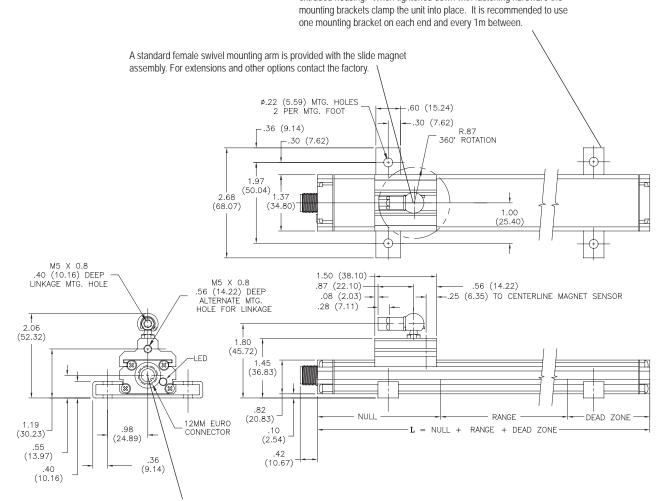
Part Numbering

<u> </u>	95M
N	leasuring Range
place number.	n millimeters to 1mm. Enter as a four- Example: 305mm range entered as clength includes metric mounting,

Options		
	Leave blank for no options.	
Е	Wet environment, electronics sealed to IP68 rating	

Accessories		
Item	Part Number	
Slide Magnet	SD0521800	
Slide Magnet Side Adapter	SD0521801	
Float Magnet	SD0522100	
Mounting Foot	SD0522000	
2m (6 Ft.) Cable	949001L6	
3m (12 Ft.) Cable	949001L12	
2m (6 Ft.) Cable, Right Angle Connector	949002L6	
3m (12 Ft.) Cable, Right Angle Connector	949002L12	
Control Arm	955ARMXX (X = Inches)	
In-Line Programming Unit	955-1409	
Rod Ends	04-570252	

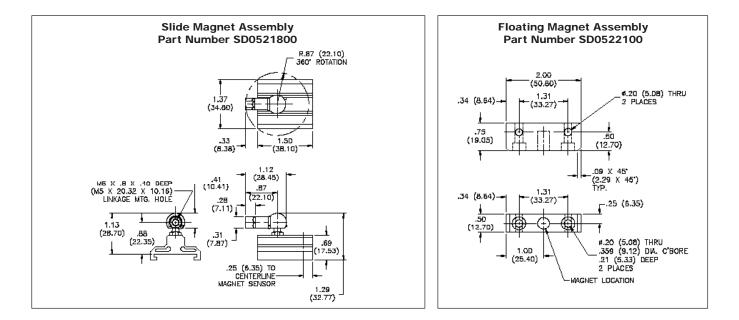
Dimensions



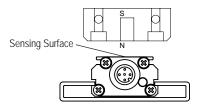
Mounting brackets (SD0522000) slide in the grooves on the side of the extruded housing. When tightened down with fastening hardware the

A standard 12 mm 5 pin micro connector is used. Straight mating cables can be ordered in a 2m length (949019L6), or 4m length (949019L12). If space is a consideration a right angle connector is also available, (949020L6 or 949020L12).

* WARNING: do not use cord sets with LED's



Floating Magnet Assembly (SD0522100)



NOTE: The north pole of the magnet should be pointed towards the probe.

Also Available at Solartron Metrology



Solartron Metrology Offices

Addresses for worldwide

United Kingdom - Head Office

Solartron Metrology Steyning Way Bognor Regis West Sussex PO22 9ST Tel: +44 (0) 1243 833333 Fax: +44 (0) 1243 833332 Sales.solartronmmetrology@ametek.com

Germany

Ametek GmbH Solartron Metrology Division Rudolf-Diesel-Strasse 16 40670 Meerbusch Tel: +49 (0) 2159 9136 500 Fax: +49 (0) 2159 9136 505 vertrieb.solartron@ametek.de

France

Solartron Metrology Rond-point de l'Espine des Champs Buroplus - Bat. D Elancourt 78990 Tel: +33 (0)1 30 68 89 50 Fax: +33 (0)1 30 68 89 59 france.solartronmetrology@ametek.com

Japan

Solartron Metrology 4-5-37 Kamiosaki Shinagawa-ku Tokyo 141-0021 Tel: +81 (0)3 3494 5131 Fax: +81 (0)3 3494 5134 japan.solartronmetrology@ametek.com

Agent and Distributor details available at www.solartronmetrology.com

ULTRA PRECISION TECHNOLOGIES

Registered in England No. 04220056, 2 New Star Road, Leicester, LE4 9JQ

Solartron pursues a policy of continuous development. Specifications in this document may therefore be changed without notice.